

Degraaf's Tuesday Evening Report June 03/2025 AD Issue # 1116

=== >>> Copyright © 2025 Peter Degraaf,
All rights reserved - however feel free to share these reports with friends and relatives.

www.peterdegraaf.com.

Readers who wish to support us by donating to help us defray the costs of producing

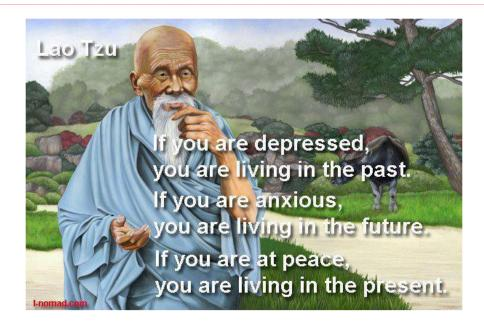
these reports please use this address,

Peter Degraaf 33700 Woodward Ave, Birmingham MI 48009-0912 USA

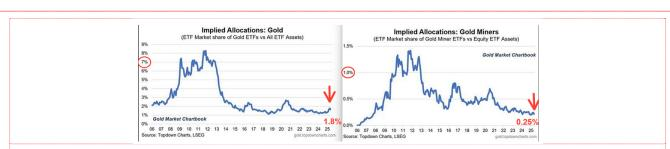
or if you live in Canada please ask for our Canadian address

We accept checks, money orders, Interac, or (Dollars, Euros, Swiss Francs inside a greeting card). Also Pay-pal (and we can help if you want to use a credit card at Pay-pal).

A receipt will be issued.



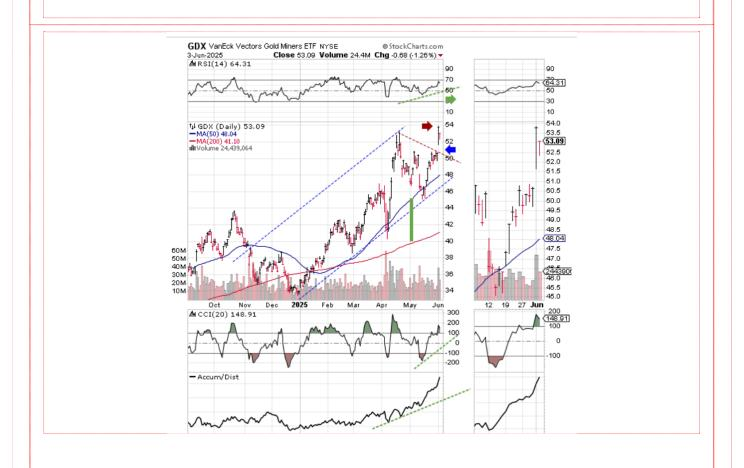
===>>> Those of you who have shown your support by donating within the last two years towards our operating expenses, are entitled to receive the daily update. It goes out late morning, and consists of 2 or 3 paragraphs based on a short-term gold cycle.



This chart courtesy sources listed shows the current gold and miners bull market are just getting started.



Featured is the daily gold chart based on the nearest futures contract. Price is rising inside the blue channel. The rise above the blue arrow is being tested and a close above the brown arrow will provide breakout confirmation, with a target at the green arrow. The number of ounces backing GLD is unchanged at 29.9 million. The GDI closed at 95% compared to 80% on Friday. Assuming that Monday's advance is confirmed at the brown arrow, we will take that as a signal that the bottom is in place for the 7-8 week cycle, and this week will be #1 in the new cycle.



Featured is GDX the miners ETF. Price is rising inside the blue channel. The breakout at the blue arrow sets a target at the green arrow. While the gap in front of the blue arrow might need to be filled, the assumption is that once price closes above the brown arrow, the gap will be ignored.

=== >>> MODEL PORTFOLIO

Each report will show the trades that were completed since the last report.

Since I do most of my trading on the TSX, I will show the stock symbol for the US equivalent in brackets. Note: when trading a pink sheet listed stock, you should always buy or sell using a specific price - never a 'market' order.

To benefit from this feature, pull up a chart for any of the symbols that I buy or sell. Determine if you want to do likewise or wait for another opportunity. If you're not sure of the fundamentals, - click on the website link provided. Always make sure the index or ETF that represents the sector is in harmony with your trade. I apologize for the short time I stay in some stocks, but this is all based on chart patterns. If the chart pattern changes from positive to negative — I usually run. Here are some of my trading habits:

- I eliminate all emotion. Stocks are simply investments that I use to improve the bottom line. I pick a stock or commodity because I think the chart pattern looks positive. Once I decide that we are operating in a bull market, I don't bother with sell stops I patiently wait for the stock or ETF to come back into positive territory.
- When I do sell below my cost, I look at the loss as an opportunity to get into a winner.
- I use the 20 day and 30 day exponential moving averages at Stockcharts.com to help me decide when to buy and when to sell. Then I draw a channel, just as I do in the reports I issue. As long as the stock stays in the channel, I'll keep it as part of the portfolio, unless I decide to take profits.
- You've heard people say: 'Buy Low Sell High'. Here is a variation on that advice: **BUY HIGH SELL HIGHER!** It has been my experience that buying stocks that have just broken out to a new 5 year high have been the best performers in my portfolio. When a stock or commodity has reached this stage, there is 'blue sky' ahead.
- Next I look at the supporting indicators especially the Accumulation/Distribution line. When a stock or commodity becomes overbought (such as trading near the top of the channel, or making a 'double or triple' top), I usually sell all or part of my holding into the rally. . Over time I try to replace these stocks during pullbacks.
- Finally I make sure that the sector in which the stock or commodity operates, is moving in the same direction
 as the stock of commodity that I am about to buy.

Here are some kernels of wisdom from a very successful trader, Jesse Stine:

- Emotional intelligence is of utmost importance.
- · Discipline is key
- Drawdowns are lessons.
- Patience is very important
- · Ignore the news media
- Have faith in your system
- Trade with confidence
- Never get attached to a stock
- Be a contrarian
- · Be a lone wolf.

According to an article titled: The Strange Behavior of Gold Investors, by Dimitri Speck (link is here): https://www.gold-eagle.com/article/strange-behavior-gold-investors-monday-thursday

Wednesday is a day when investors usually buy gold early.

13 transactions since the last report. I took profits in ARIS.to at 9.47; also CNL.to at 15.47; also GDXU.to at 39.97; also SUP.v at 0.65; also ABRA.to at 4.25; I purchased shares in EFR.to at 6.73; also NXE.to at 8.78; also CXB.to at 3.26; also ELD.to at 28.70; also MNT.to at 47.99; also PHYS.to at 35.09; also VOXR.to at 4.85; and added on to my position in SSRM.to at 17.05; The last 136 closed transactions resulted in 126 winners

and 10 losers, producing a percentage of +92%

18 positions are 'under water'. 2 positions are 'free' (they have doubled).

My portfolio consists of 69% precious metals, 21% in various other categories and 10% cash.

Here is my portfolio:

AAG.v (AAGFF) aftermathsilver.com Exploring for silver in Chili and Peru

AEM.to (AEM) agnicoeagle.com Third largest gold mining co in the world. Producing in Canada, Australia, Finland and Mexico.

AGX.v AGXPF silverxmining.com producing silver in Peru

APM.v andeanpm.com Silver in Bolivia and California.

AYA.to ayasilver.com producing at several projects in Morocco

CEF.to CEF Centralfund.com A Sprott gold and silver trust.

CBR.v (CBGZF) cabralgold.com Gold in Brazil.

CNQ.to (CNQ) cnrl.com Large Canadian oil and gas producer

COPR.to (CPPMF) coppernicometals.com Exploring for gold and copper in PERU

CXB.to (CXBMF) calibremining.com Building gold mines in Canada and Nicaragua

DAN.v (DRRSF) Arianne-inc.com Phosphate deposit in QC. The project is fully permitted and shovel ready. Phosphate is used in LED batteries

DBC Commodity Index Tracking Fund on the NYSE

DV.v (DOLLF) dollyvardensilver.com The company has discovered silver in B.C.

EFR.to (UUUU) energyfuels.com Producing Uranium at several US sites

ELD.to (EGO) eldoradogold.com Producing gold Canada, Turkey and Greece

ELEF.to (SILEF) producing silver in Bolivia silveref.com

FDR.V (FDMIF) fdmetals.com Gold in Surinam

FTCO fortitudegold.com Producing gold at a profit in NV. Pays a dividend

FVL.to (FGOVF) freegoldventures.com Gold at two sites in Alaska

GHRT.v (GHRTF) greenheartgold.com Gold in Guyana and Suriname.

GTWO.to g2goldfields.com. Discovering gold in Guyana. Management is experienced.

HBM.to (HBM) hudbayminerals.com producing copper in USA and PERU

HL hecla.com Producing silver in Coeur d'Alene Idaho

HSLV.ca highlander silver.com Silver explorer in Peru.

JAG.to (JAGGF) jaguarmining.com Producing gold in Brazil

K.to KGC kinross.com Producing gold at 6 active mines in safe areas

LN.to (LONCF) loncor.com Gold explorer in DRC

MAE.v maritimeresourcescorp.com Gold in Newfoundland and Labrador

MGM.v Maple Gold Mines. Gold in the Abitibi region of Quebec.

Fwd: Degraaf's Tuesday Evening Report MNT.to Gold trust, Royal Canadian MInt MTA.v (MTA) Metallaroyalties.com Visit website for list of assets. NEXG.v (NXGCF) nexgold.com The company is working on final permits to operate a gold mine in Northern Ontario. NFG.v (NFGC) newfoudlandgold.ca Discovering gold in Newfoundland. Eric Sprott is a shareholder. NXE.to (NXE) nexgenenergy.ca Uranium in Sask. OMG.v (OMGGF) omaigoldmines.com Gold in Guyana PHYS.to Sprott gold trust PSLV.to (PSLV) Sprott's silver trust. QIM.ca (QIMGF) quimbayagold.com Gold in Colombia RVG.V (RVLGF) revival-gold.com Gold in Utah, and Idaho SGD.v (SNWGF) snowlinegold.com Gold in the Yukon SILJ ETF of junior silver explorers SSRM.to (SSRM) ASX in Australia ssrmining.com Producing gold in NV, ARG, Turkey (Largest silver mine in Argentina?) TVE.to (TNEYF) Natural gas producer in AB. tamarackvalley.ca USA.to (USAS) Americas-gold.com gold producer in Nevada VOXR.to VOXR voxroyalty.com 60 active royalties spanning 6 jurisdictions. WEAT a Wheat fund that trades on the NYSE WGO.v (WHGOF) whitegoldcorp.ca Gold and Copper in the Yukon. Please do your own due diligence. I am NOT responsible for your trading decisions.



Featured is the daily silver chart. Price is carving out a large trading range. **Price has not broken out yet!**A confirmed close above the blue arrow will create a breakout and sets a target at \$40.00. The SIs are positive and the MAs are in positive alignment. The number of ounces backing SLV increased from 459.8 to 461.4 million.



Featured is SIL the silver producers ETF. Price is showing the way for silver to perform, by breaking out at the blue arrow. The target is at the green arrow.



Featured is URNM a Uranium ETF. Price is breaking out from the declining brown channel. The backtest has been confirmed and the target is at the green arrow. The brown arrow points to the 50DMA which is turning up, while the 200DMA is also preparing to turn higher.



MAs. The advance above the blue arrow sets a target at the green arrow.



Featured is the S&P 500 index. Price is rising inside the blue speed channel. The rise above the blue arrow once confirmed, will lead to a test at the green arrow. The SIs are positive and the brown arrow points to a rising 50DMA.

=== >>> The following sectors will be featured upon request - subject to our schedule: We can produce those the day before we prepare the report and thus save ourselves some time the day we work on the report.

Oil producers and Oil Gas producers and Natgas

Copper

Uranium

Grains

Palladium

Platinum

Coal Index

US Dollar Index.

Base Metal Index Gold in Canadian Dollars

Gold in Euros

If you are one of our supporters (explained at the top of this report), don't hesitate to ask, and we'll add the chart of your choice to our next report.

=== >>> Explanation of terminology used: SIs = Supporting Indicators; MAs = Moving Averages; GDI = Gold Direction Indicator (consisting of 10 components that can rise up to a potential 100%, or drop to 0); ARAT = Advancing Right Angled Triangle. ATH = All-Time High

DISCLAIMER: Please do your own due diligence. Investing involves taking risks. I am NOT responsible for your trading decisions.

Happy trading! Peter Degraaf pdegraafdotcom@gmail.com

<:P:D:>< www.peterdegraaf.com

=== >>> Food for Thought is next.

=== >>> Food for Thought

The Great Day of Judgment

And I saw the dead, small and great, standing before God. Books were opened.

— Revelation 20:12

At the time of the Second Coming, many will wake up on that day ignoring Christ, as they have ignored Him for years, and then suddenly, without warning, unexpectedly, there shall come a sound that will chill the blood of every unbeliever, but will cause God's own to leap with joy.

It will be the sound of a trumpet, as the Scripture says. It will be a sound that will be heard around the world. Then suddenly there shall appear in the heavens the sign of the Son of man, for the Lord, Himself, shall descend from heaven with great power and glory. His glory will eclipse the sun, and every eye will be lifted up to behold His great glory as He comes.

Then all around the world, graves will be opened and the dead in Christ shall rise first with their bodies reconstituted and glorified. And then we, which are alive, shall be caught up together with Him and we shall be changed in the twinkling of an eye. We shall be changed, and all that is corruptible will put on incorruption and all that is mortal will put on immortality. From homes, and kitchens, and cars, and planes, those who have trusted in Jesus will be taken up to be with the Lord in the air, who shall come with His angels and cherubim and seraphim and with ten thousand times ten thousand of His saints. In magnificent splendor and glory, He will come.

Question to ponder:

What difference does it make to you that history is marching toward its great climax, the return of Christ and the final judgment?

Courtesy: crm.tv

== >>> Peter and Carol find watching Pastor-Teacher David Jeremiah a great way to build spiritual growth. We watch his program on Sunday evening. For times and stations visit his website at davidjeremiah.org, or you can watch programs from his archives.

To contact us you may use either email address: itiswell@cogeco.net pdegraafdotcom@gmail.com

Copyright © 2025 Peter Degraaf Investments, All rights reserved. This is your paid for service.

Fwd: Degraaf's Tuesday Evening Report

Our mailing address is: Peter Degraaf Investments Box 595474

Fort Gratiot, Mi 48059-5474

Add us to your address book

Want to change how you receive these emails?
You can <u>update your preferences</u> or <u>unsubscribe from this list</u>.



2025-06-03, 8:06 p.m. 11 of 11